Spotlight on Health: American Attitudes toward LGBTQ+ Civil Rights Policies

For External Release

December 7, 2022

Michelle Johns Senior Research Scientist, Academic Research Centers



 Θ

 \bigcirc

 \bigcirc

NORC analyzed data from the AmeriSpeak Omnibus Survey on attitudes toward recent LGBTQ+ civil rights policies.

- We confirmed recent reports that the majority of Americans support key civil rights protections for LGBTQ people, including the right to marry, the right to adopt children, and the passing of civil rights laws to protect against discrimination in jobs, public services, and housing.
- We also found new evidence that the majority of Americans oppose discrimination against LGBTQ people due to religious objections, in particular with regard to businesses denying services to LGBTQ people, medical providers refusing medical care to LGBTQ people, or employers refusing to hire LGBTQ people.

Majority of Americans Oppose Denying Services to LGBTQ+ People Due to Religious Objections

71%

Oppose Allowing Business Owners with Religious Objections to Deny Services to an LGBTQ Person

```
84%
```

Oppose Allowing Medical Professionals with Religious Objections to Withhold Medical Care from an LGBTQ Person 74%

Oppose Allowing an Employer with a Religious Objection to Refuse to Hire an LGBTQ Person

XNORC

Majority of Americans Favor Policies that Support Civil Rights of LGBTQ+ People

72%

Favor Allowing Same Sex Couples to Legally Marry 71%

Favor Allowing Same Sex Couples to Legally Adopt Children 76%

Favor Civil Rights Laws for LGBTQ People to Protect against Discrimination in Jobs, Public Services, and Housing

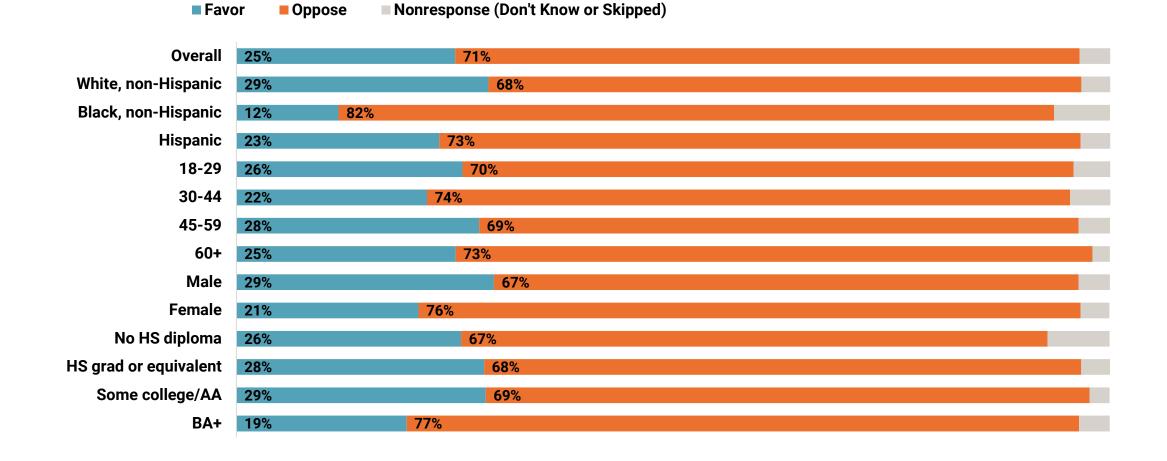
Majority of Americans Favor Protections for LGBTQ Children



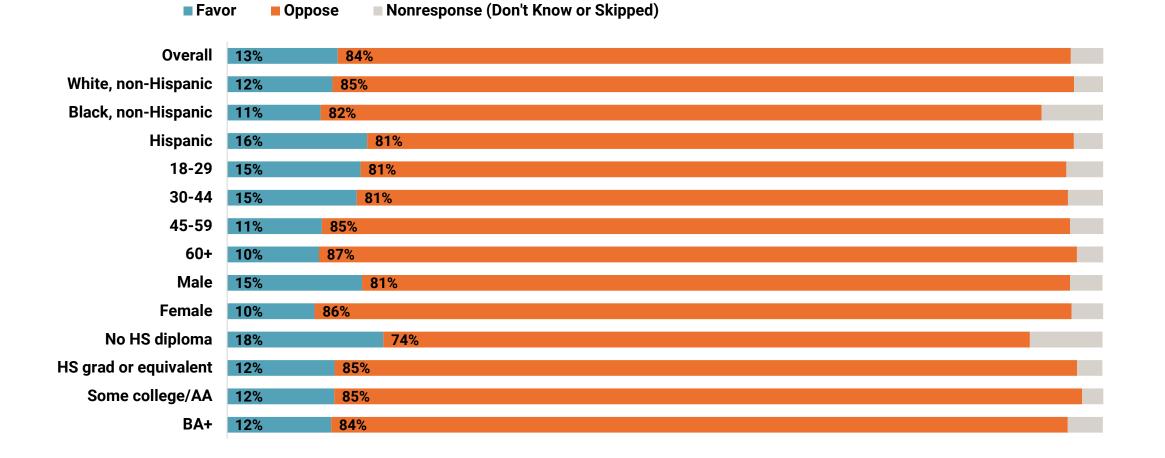
Favor Making Conversion Therapy Illegal to Use on Children under Age 18 58%

Favor Allowing Parents of Transgender Children Access Gender-Affirming Medical Care

% of Americans Who Favor/Oppose Allowing Business Owners with Religious Objections to Deny Services to an LGBTQ Person

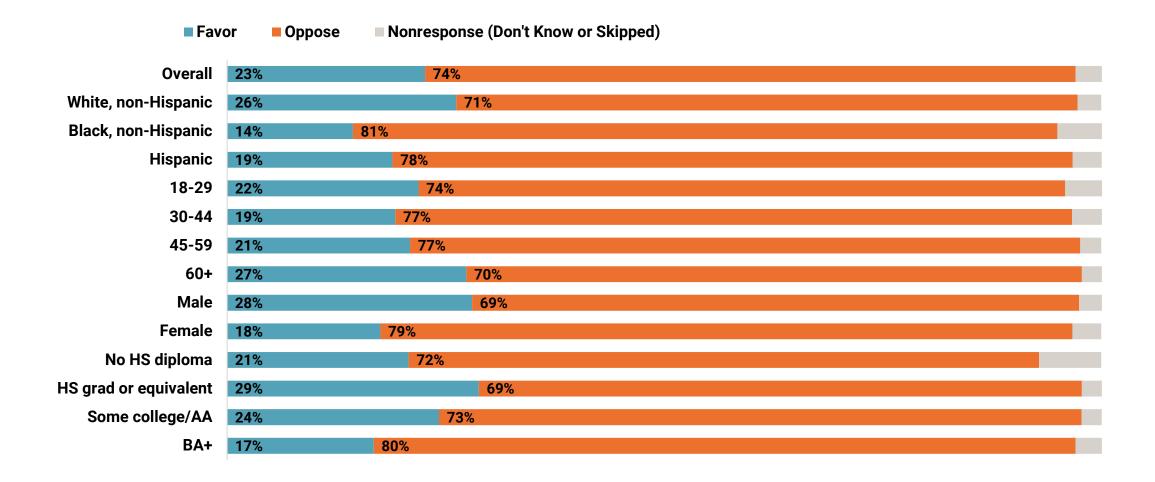


% of Americans Who Favor/Oppose Allowing Medical Professionals with Religious Objections to Withhold Medical Care from an LGBTQ Person

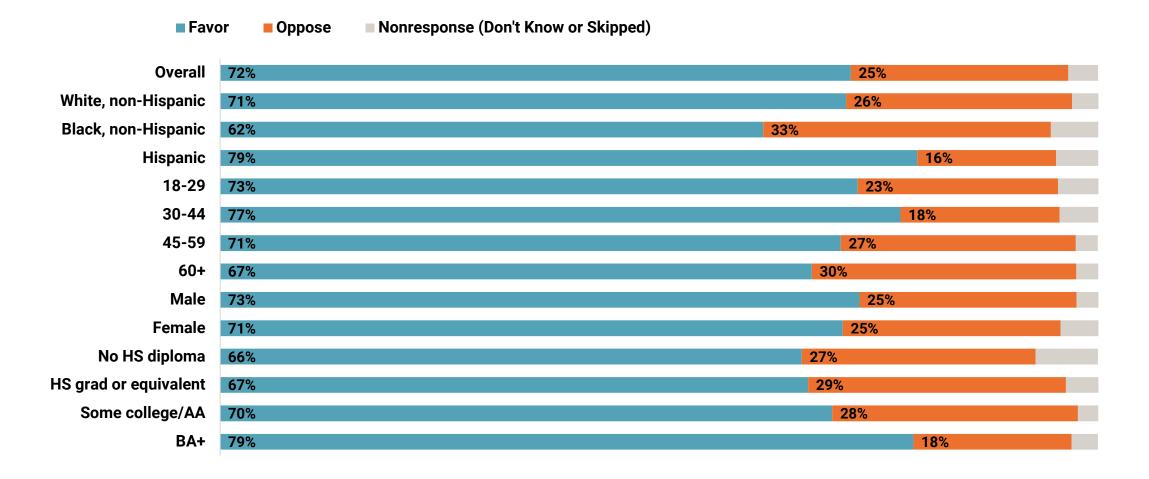


7

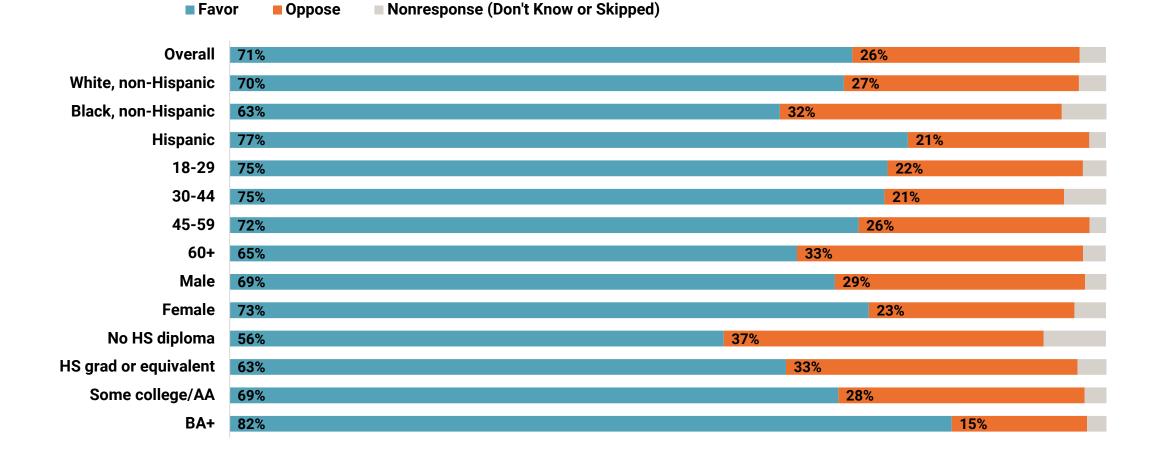
% of Americans Who Favor/Oppose Allowing an Employer with a Religious Objection to Refuse to Hire an LGBTQ Person




% of Americans Who Favor/Oppose Allowing Same Sex Couples to Legally Marry



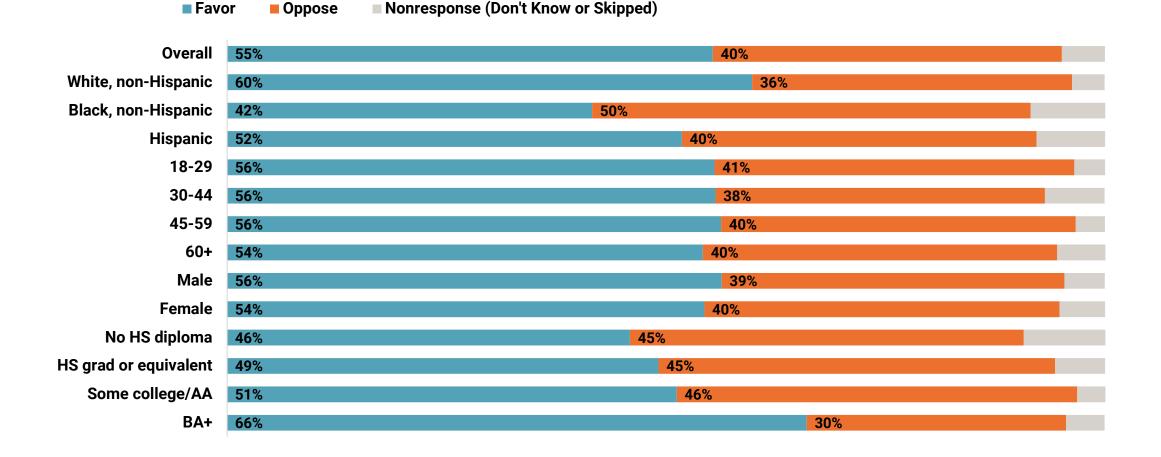
% of Americans Who Favor/Oppose Allowing Same Sex Couples to Legally Adopt Children



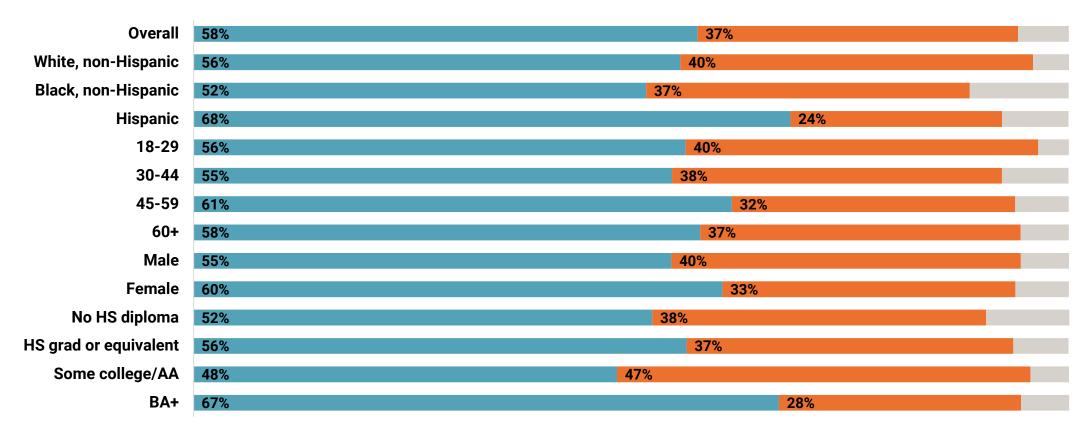
% of Americans Who Favor/Oppose Civil Rights Laws for LGBTQ People to Protect against Discrimination in Jobs, Public Services, and Housing



% of Americans Who Favor/Oppose Making Conversion Therapy Illegal to Use on Children under Age 18



% of Americans Who Favor/Oppose Allowing Parents of Transgender Children Access Gender-Affirming Medical Care with Doctor's Guidance



Oppose Nonresponse (Don't Know or Skipped)

Favor

14

Methodology

This self-funded poll was conducted between September 9 and September 12, 2022, during the biweekly AmeriSpeak Omnibus survey. It included 1,003 interviews with a nationally representative sample. The overall margin of sampling error is +/- 4.0 percentage points at the 95% confidence level, including the design effect. The margin of sampling error may be higher for subgroups. A detailed methodology of the AmeriSpeak Omnibus survey is available <u>here</u>.